

QSV60CS

DIESEL GENSET SPECIFICATION

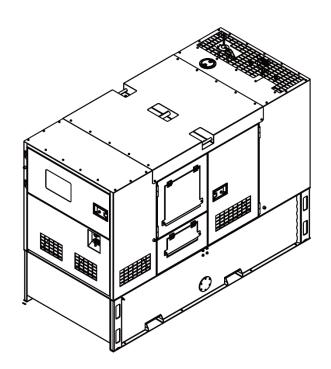
60kVA (PRP) / 66kVA (ESP)

ID: 1000033644











Diesel Genset Specification QSV60CS

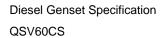
General technical data

Current A
91.2
86.6
83.5
Fuel consumption L/h
3.3
6.5
10.0
12.9
14.2

Main Features

Advantage	Design Standards	Environmental Operating Conditions	
Low fuel consumption	Conformite Europeenne (CE)	 Installation place: outdoor / indoor (well ventilated). 	
 Optimized system 	• ISO8528-5:2005	• Ambient temperature: -25°C to 45°C (the	
High reliability		coolant heater is needed when the temperature is below 5°C)	
High availability		Humidity: Less than 80%	
		 Altitude: Below one thousand (1000) meters. 	

Factory Inspection		Service Support	Performance Guarantee	
•	Protection devices working test	Global product service support	Product design, manufacturing and performance have been verified by standards	
•	Starting ability in normal temperature		Generator set has passed transic	
•	50% rated power load moment capability		response test according to ISO8528-5	
•	Load test :0, 25%, 50%, 75	5%, 100%, 110%	 Both engine and alternator have passed prototype factory testing. 	





Power System

Engine

Manufacturer / brand	Cummins	Intake system	Turbo charged
Model	4BTA3.9-G2	Intake resistance: kPa	≦6.28
Cylinders	4L	Exhaust back pressure: kPa	≦10.1
Bore: mm	102	Oil capacity: L	10.9
Stroke: mm	120	Coolant capacity: L	8.3
Displacement: L	3.9	Battery voltage: V	12/24
Compression ratio	16.5	Dimensions: mm	885×748×986
Rotate speed: RPM	1500	Dry weight: kg	350
Prime power: kWm	50		
Standby power: kWm	55		
Rotate speed governor	EFC		
Type of fuel Injection	Direct		

Alternator

Manufacturer / brand	Stamford	Insulation class	Н
Model	S1L2-Y1	Temperature rising class	Н
Exciter	Exciter Brushless Protection class		IP23
Windings	100% copper	Voltage regulation	±1.0%
Winding pitch	2/3	Telephone harmonic factor THF	<2%
Number of poles	4	Telephone interference factor TIF	<50
Terminals	12		

Control System

Brand POWERLINK Model PLC-920

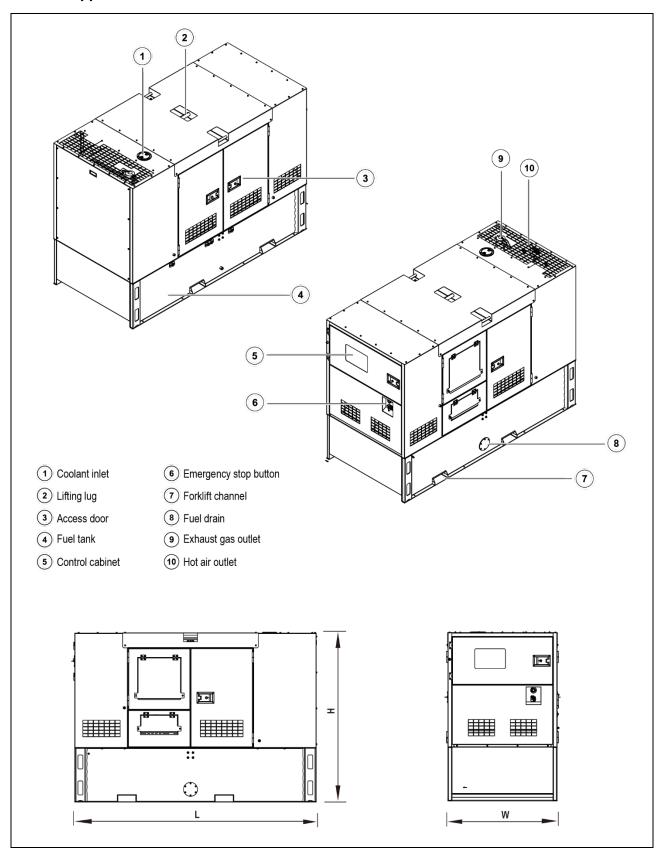
General Functions

		5 1	
_	Automatic start / stop control	Oil pressure	Over load
_	Manual/remote start control	Water temperature	Over current
_	Real time monitoring and display of multiple parameters	Rotate speed	Over voltage
_	RS232, RS485 interface and Ethernet can be used	Start	Under voltage
	simultaneously	Running time	Over frequency
_	CAN and Modbus communication	Battery voltage	Under frequency
_	Provide complete control solutions		

Monitoring and protection



Product Appearance





Product Configuration

Standard configuration

Engine	Generator	Control switchgear	Canopy (sound-proof)	Base Frame
Electrical start motor Battery system Speed control system Turbocharger Lockable isolator switch Battery charger	Alternator H class insulation H class temperature rising IP23 protection AVR voltage regulator	PLC control system Main circuit breaker Breaker cabinet Communication connector ATS connector Mains floating charger	Steel plate Corrosion-resistant coating Access door Stainless steel hinge Sound absorbing cotton	Steel base frame Engine bracket Alternator bracket Radiator bracket Vibration isolators
Fuel system Base frame fuel tank Fuel level sensor Flexible connection pipe Fuel filter	Lubrication system Oil pressure sensor Oil temperature sensor Oil filter Manual oil drain pump Oil drain ball valve	Cooling system 50°C radiator Water level sensor Jacket water pipe Intercooling pipe	Intake / exhaust system Air filter Exhaust muffler Exhaust bellow Exhaust pipe and flange High temperature protective sleeve	Service documents Installation and operation manual Test report Circuit diagram Warranty manual Engine operation and maintenance manual Standard package

Optional configuration

Engine	Alternator	Control switchgear	Fuel system	Lubrication system
Jacket water preheater	ter Anti-condensation heater Treatments against humidity and corrosion	4P Circuit breaker	Fuel three-way valve	Electric oil drain pump
Oil preheater		ATS cabinet	Daily fuel tank	
		Paralleling control system		
		Grid-connection system		

Power Class Definition

- Prime Power (PRP): the unit runs continuously with variable load, the number of operating hours is not limited, and 1h overload 10% operation is allowed per 12h, and the average load factor is less than 70% per 24h.
- Standby Power (ESP): operating time does not exceed 500h per year, continuous operating time does not exceed 300h, the average load factor is less than 80% per 24h. Overload operation is not allowed.

Product Statement

- The data of specifications is based on the following standard environmental test conditions.
 - Ambient temperature 25°C
 - Altitude 100m
 - Relative humidity 30%
- Dimensions, weight and other parame0ters are for reference only, which shall be subject to the final design drawing.



Data is subject to change without prior notice as new products are always developed.

Please contact PowerLink or local agent with any doubts or for more information.